VCF Supporting data through May 31, 2019

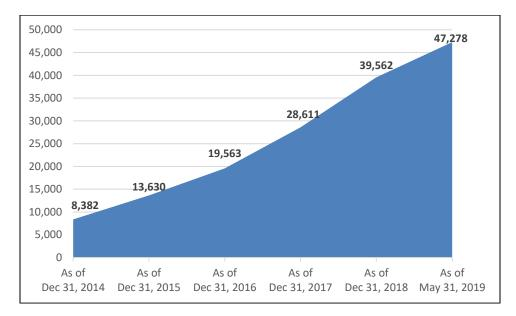
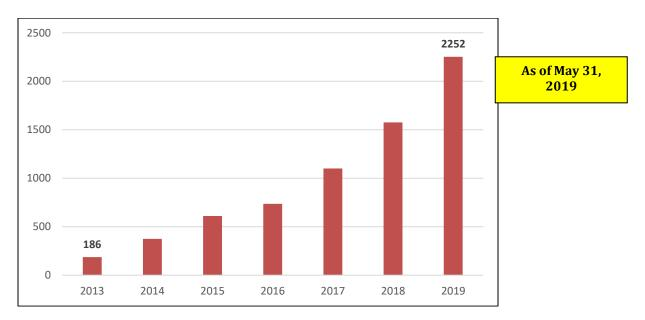


Chart A Total Compensation Forms Submitted

Chart B Deceased Claim Filings



VCF Supporting data through May 31, 2019

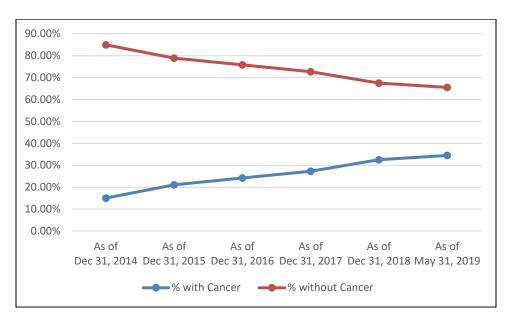


Chart C Cancer/Non-Cancer – Initial Award Decisions

Chart D Increase in Percentage of Claims from the Survivor Population

